

HRPP METRICS

Table of Contents

Approved Projects - All Campus IRBs	2
IRB – Health Science & Behavioral Science (HSBS)	3 - 8
IRBMED	9 - 13

Description of Contents:

The U-M HRPP Metrics reports show the size of the U-M human research protections program (HRPP) and measures IRB activity over recent fiscal years.

This compilation of metrics contains the *Approved Projects report* for the U-M IRBs, plus four (4) reports for each IRB office:

- Quarterly Volume reports:
 - Incoming Submissions by Submission Type
 - Approvals by Review Type
 - Approvals by Submission Type
- Quarterly Turnaround Times by Review Type report

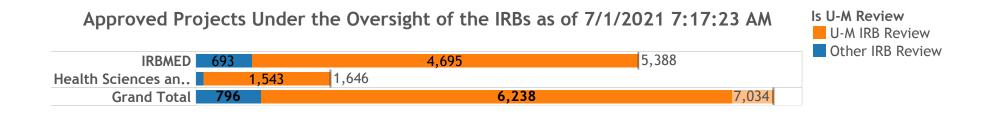
FY 2020 Impacts:

Oversight for U-M Flint research transitioned to IRB-HSBS in Q1 2020.

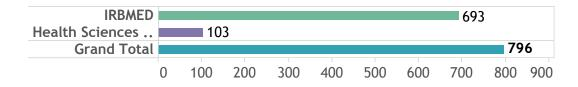
Metrics for Q4 2020 reflect the impact of COVID-19, including an increase in exempt applications resulting from: 1) An increase in exempt survey/interview projects which could be conducted remotely 2) The deactivation the exempt system-generated determination function.

FY 2021 Impacts:

Metrics for FY2021 reflect U-M's gradual ease of restrictions on human research due to COVID-19 through Q4 in accordance to Federal, State, and University public health guidelines. Some IRB submissions from FY2021 Q1 – Q3 subject to COVID-19 restrictions on in-person research were held for future determination, impacting some turn-around times (TAT). Amendments were required to re-activate studies and/or transition back to in-person research when allowable.



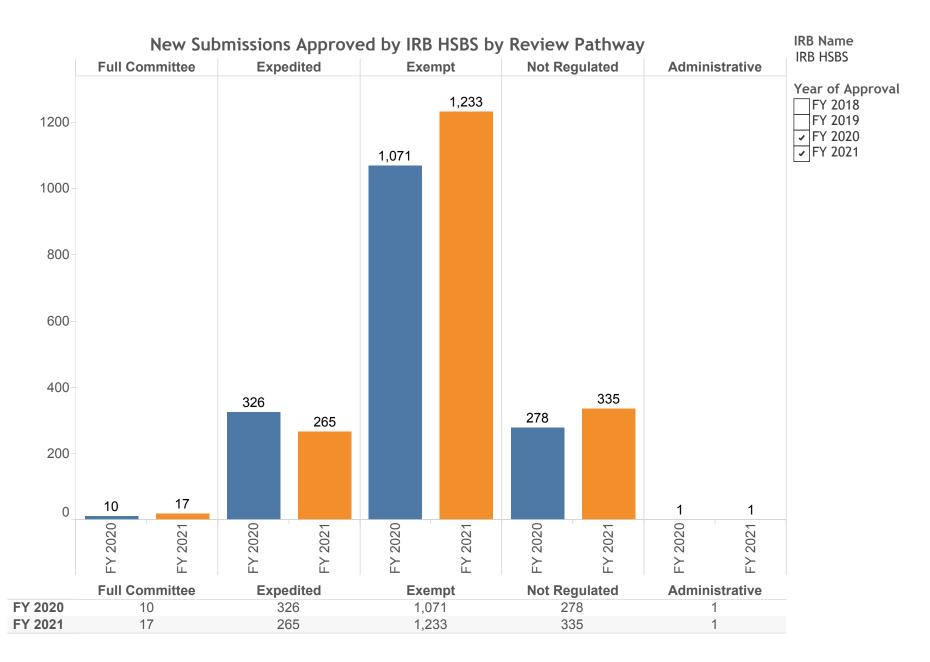
Number of Other IRB Review Projects



Notes:

Unique Count of Initial/New Submissions processed by U-M IRBs, for each IRB. Color indicates the Type off Application - U-M IRB Review and Other IRB Review (Ceding Applications)

The data is filtered on Project Status of the Initial/New Submission, including -Approved; Contingencies Pending; Core Committee Staff Contingency Review; Designated Reviewer Contingency Review; Validate Committee Decision



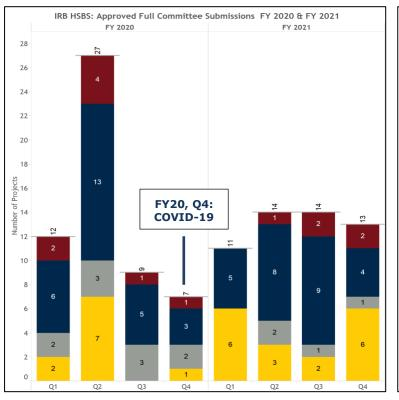
Notes:

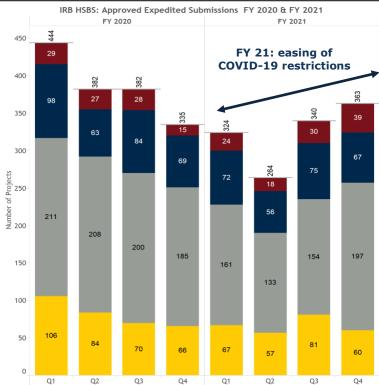
Unique count of Initial/New Submissions for each Year of the IRB Approval date, broken down by Review Type. Color shows the Year of the IRB Approval date.

The data is filtered on IRB Initial Approval Date to include only the last 5 fiscal years.

IRB-HSBS: FY 2021 Approvals by Review Type

Full Committee

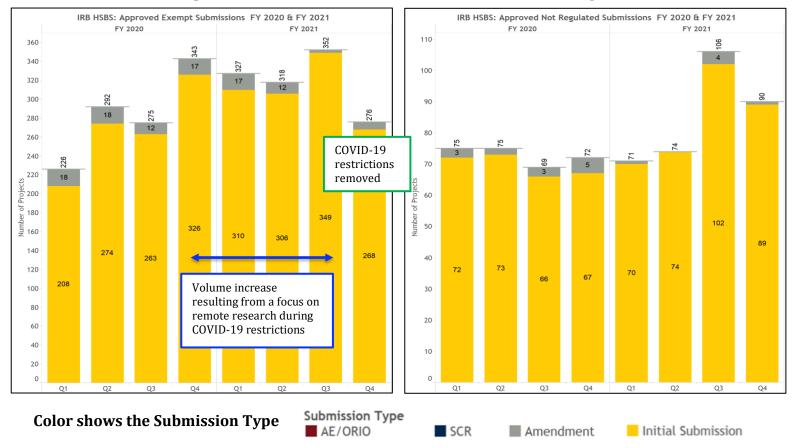




Expedited

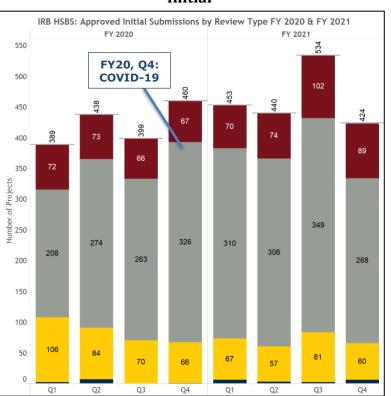
Exempt

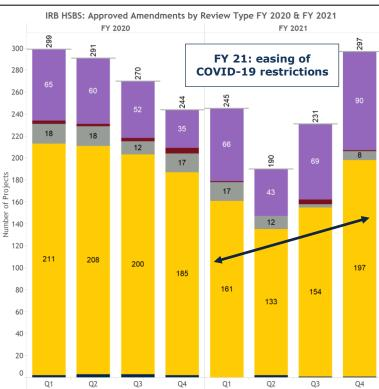
Not Regulated



The *Number of Projects* scale (left) changes for each graph. Graphs show the unique count of all Submissions for each Quarter of the IRB Approval date, broken down by Review Type. Data is filtered on the IRB Initial Approval Date.

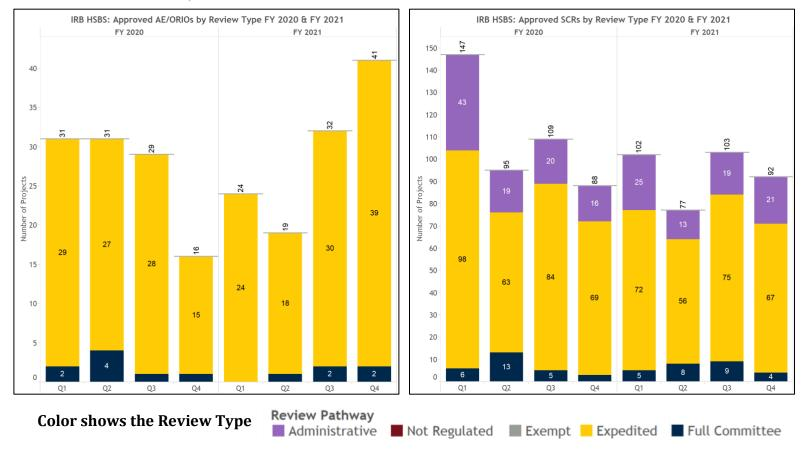
IRB-HSBS: FY 2021 Approvals by Submission Type





AE/ORIO

SCR



The *Number of Projects* scale (left) changes for each graph. Graphs show the unique count of all Submissions for each Quarter of the IRB Approval date, broken down by Review Type. Data is filtered on the IRB Initial Approval Date.

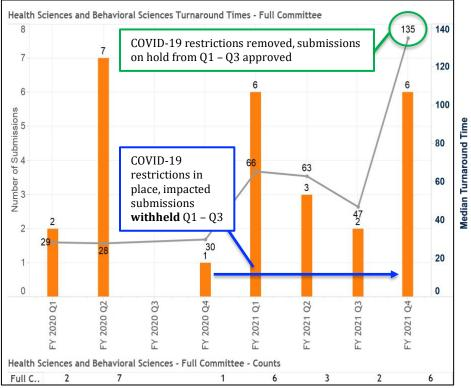
Initial

Amendment

The graphs and numbers below represent the **broadest range** used to calculate median turnaround time (TAT), which is from the study team's initial submission to the IRB determination. This median TAT calculation encompasses:

- The initial IRB Office review of the application for completeness and accuracy,
- Required application changes to be made by the study team and submitted to the IRB,
- IRB assignment to the committee/reviewer once the application criteria are met, and
- IRB determination

Full Committee



Legend The Number of Submissions scale changes per graph

The Median Turnaround Time scale is calendar days

Q1 = July – September Q2 = October – December Q3 = January – March Q4 = April – June

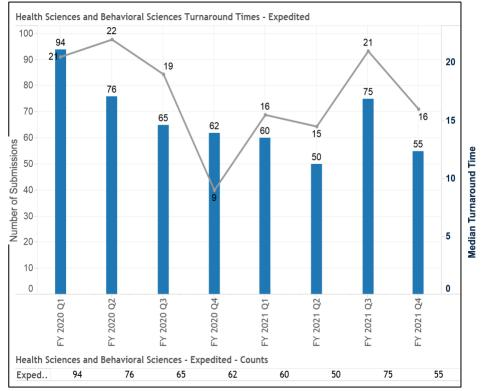
Average Full Committee Turnaround Times:

FY 2021 = 77.75 days FY 2020 = 21.75 days FY 2019 = 90.00 days FY 2018 = 69.75 days FY 2017 = 75.75 days

- IRB Receipt Date includes only Projects received by IRB (and not self-determinations)
- IRB Initial Approval Date
- Application Type excludes Applications for Other IRB Review (Ceding)

IRB HSBS: Turnaround Time by Review Type

Expedited

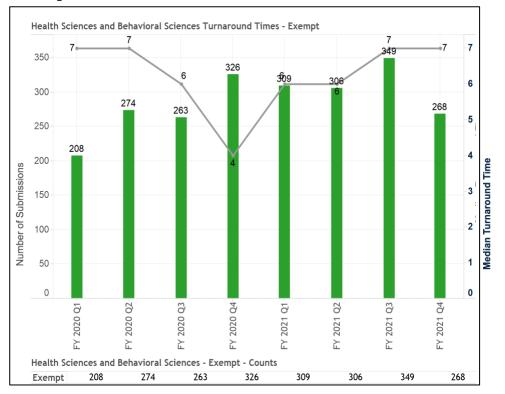


Average Expedited Turnaround Times:

FY 2021 = 17.00 days

FY 2020 = 17.75 days FY 2019 = 22.50 days FY 2018 = 25.50 days FY 2017 = 22.50 days

Exempt



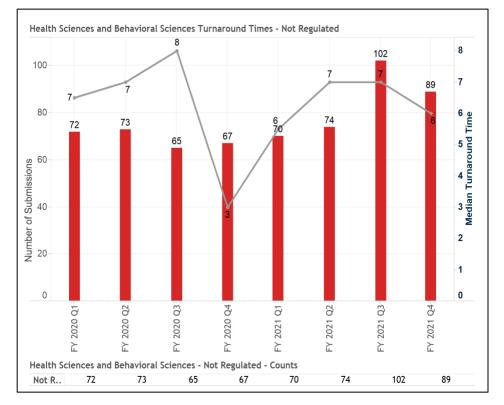
Average Exempt Turnaround Times:

FY 2021 = 6.50 days FY 2020 = 6.00 days FY 2019 = 6.25 days FY 2018 = 6.25 days FY 2017 = 3.75 days

- IRB Receipt Date includes only Projects received by IRB (and not self-determinations)
- IRB Initial Approval Date
- Application Type excludes Applications for Other IRB Review (Ceding)

IRB HSBS: Turnaround Time by Review Type

Not Regulated



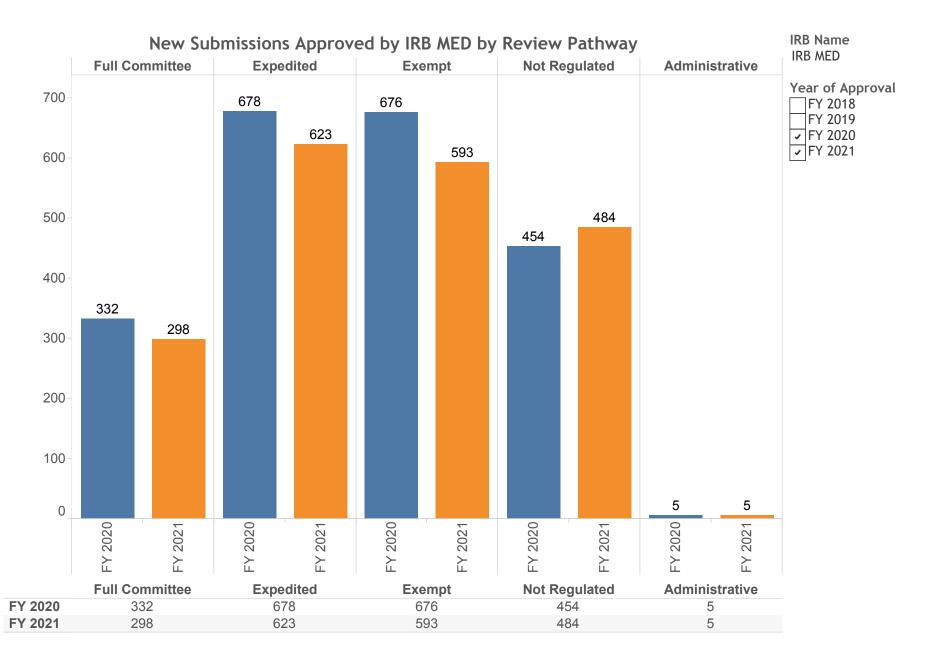
Average Not Regulated Turnaround Times:

FY 2021 = 6.50 days

FY 2020 = 6.25 days FY 2019 = 7.50 days FY 2018 = 6.50 days

FY 2017 = 4.00 days

- IRB Receipt Date includes only Projects received by IRB (and not self-determinations)
- IRB Initial Approval Date
- Application Type excludes Applications for Other IRB Review (Ceding)

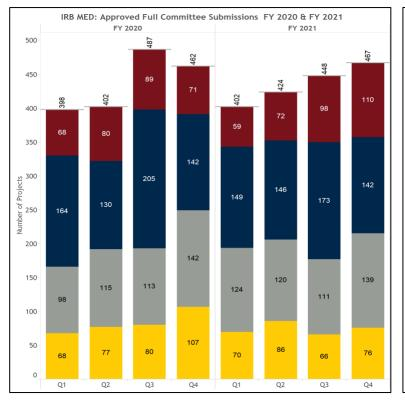


Notes:

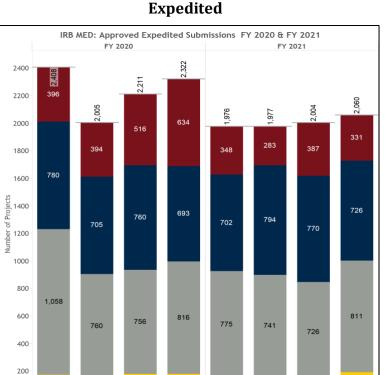
Unique count of Initial/New Submissions for each Year of the IRB Approval date, broken down by Review Type. Color shows the Year of the IRB Approval date.

The data is filtered on IRB Initial Approval Date to include only the last 5 fiscal years.

IRBMED: FY 2021 Approvals by Review Type



Full Committee



Exempt

Not Regulated

179

Q4

151

Q1

159

Q2

121

03

179

03

146

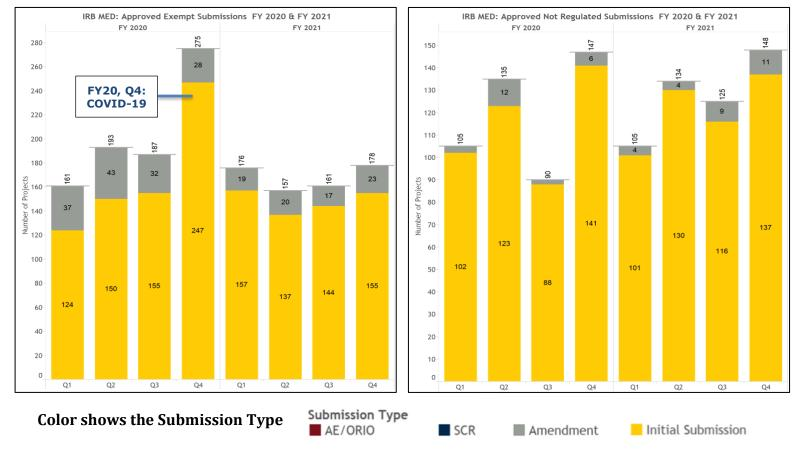
Q2

174

0

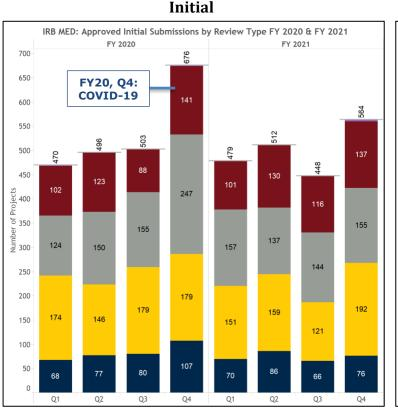
192

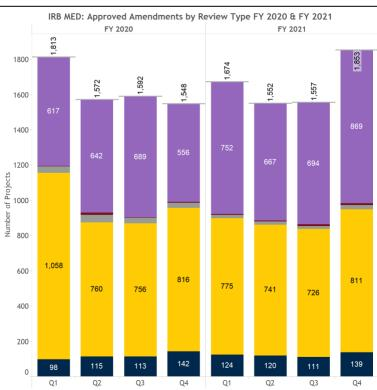
04



The *Number of Projects* scale (left) changes for each graph. Graphs show the unique count of all Submissions for each Quarter of the IRB Approval date, broken down by Review Type. Data is filtered on the IRB Initial Approval Date.

IRBMED: FY 2021 Approvals by Submission Type

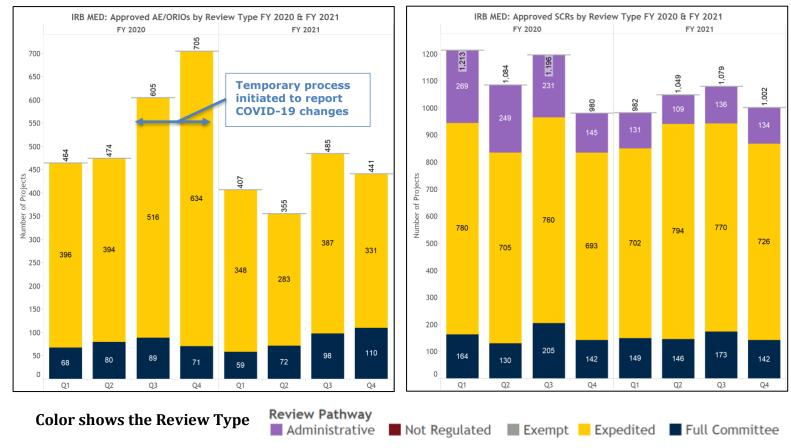




Amendment

AE/ORIO

SCR



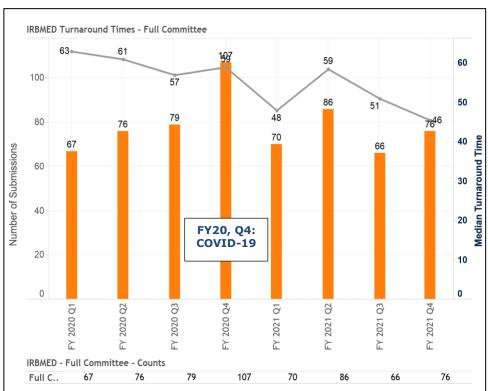
The *Number of Projects* scale (left) changes for each graph. Graphs show the unique count of all Submissions for each Quarter of the IRB Approval date, broken down by Review Type. Data is filtered on the IRB Initial Approval Date.

IRBMED: Turnaround Time by Review Type

The graphs and numbers below represent the **broadest range** used to calculate median turnaround time (TAT), which is from the study team's initial submission to the IRB determination. This median TAT calculation encompasses:

- The initial IRB Office review of the application for completeness and accuracy,
- Required application changes to be made by the study team and submitted to the IRB,
- IRB assignment to the committee/reviewer once the application criteria are met, and
- IRB determination

Full Committee



<u>Legend</u>

The Number of Submissions scale changes per graph

The *Median Turnaround Time* scale is calendar days

Q1 = July – September Q2 = October – December Q3 = January – March Q4 = April – June

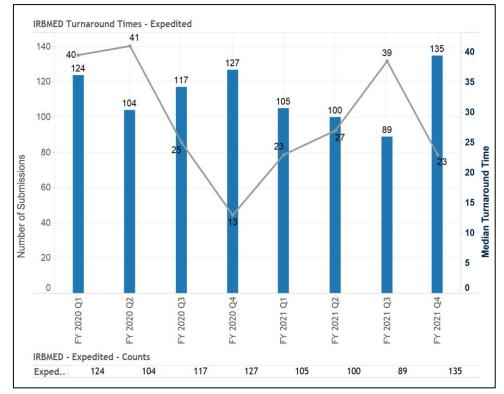
Average Full Committee Turnaround Times:

FY 2021 = 51.00 days FY 2020 = 60.25 days FY 2019 = 63.75 days FY 2018 = 48.75 days FY 2017 = 53.00 days

- IRB Receipt Date includes only Projects received by IRB (and not self-determinations)
- IRB Initial Approval Date
- Application Type excludes Applications for Other IRB Review (Ceding)

IRBMED: Turnaround Time by Review Type

Expedited

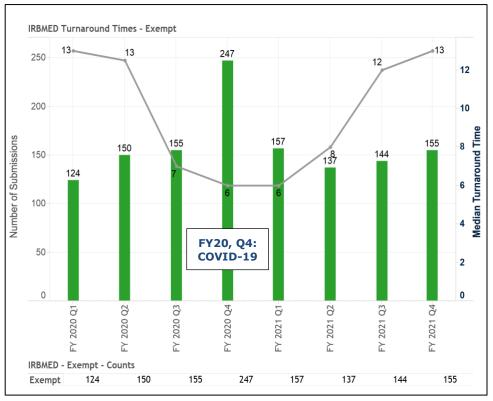


Average Expedited Turnaround Times:

FY 2021 = 28.00 days

FY 2020 = 29.75 days FY 2019 = 49.25 days FY 2018 = 33.50 days FY 2017 = 34.50 days

Exempt



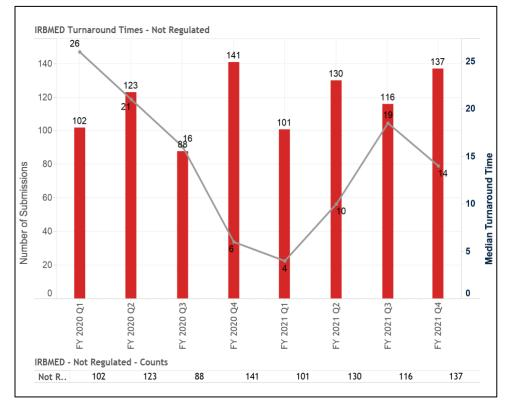
Average Exempt Turnaround Times:

FY 2021 = 9.75 days FY 2020 = 10.00 days FY 2019 = 41.25 days FY 2018 = 22.50 days FY 2017 = 20.75 days

- IRB Receipt Date includes only Projects received by IRB (and not self-determinations)
- IRB Initial Approval Date
- Application Type excludes Applications for Other IRB Review (Ceding)

IRBMED: Turnaround Time by Review Type

Not Regulated



Average Not Regulated Turnaround Times:

FY 2021 = 11.75 days

- FY 2020 = 17.25 days FY 2019 = 26.50 days FY 2018 = 14.25 days
- FY 2017 = 15.00 days

- IRB Receipt Date includes only Projects received by IRB (and not self-determinations)
- IRB Initial Approval Date
- Application Type excludes Applications for Other IRB Review (Ceding)